







INTRODUCING THE MOST LUXURIOUS ODYSSEY YET

With every generation, the Honda Odyssey takes class to new heights. Now, the lineage of the Odyssey continues with a new model that lets drivers, families and companies experience the luxury of first-class travel like never before. From the smooth, sleek exterior to the groundbreaking Earth Dreams™ 2.4-litre DOHC i-VTEC® technology, the distinctly new Honda Odyssey is designed to bring you to a higher class of travel.



IMPRESSIVELY STYLISH

Streamlined profile, smooth curves and a premium finish. The distinctly new Honda Odyssey arrives in style with its sleek, modern build. From the dramatic front grille to the bold rear aero bumpers, the Odyssey makes a truly lasting impression with its modern, aerodynamic look.



the LED headlights come with Active











breeze to enter and exit, and even letting you

MAKING ROOM FOR COMFORT

Enter a spacious cabin with extra headroom and legroom, and relax in the cradle ottoman seats. Whether you choose the classy stitched black leather finish or chic ivory interior with fabric, the quiet and refined environment of the Honda Odyssey will surround you in luxurious comfort.



All seats are luxuriously crafted to let passengers enjoy the spacious and refined interior in total comfort.




Retractable sunshades help reduce the amount of sunlight into the interior, so you can enjoy a cooler, cosier ride.



The leather-trimmed steering wheel offers more comfortable handling, while steerin wheel-mounted controls let you activate cruise control without taking your hands off the wheel.



The attention to detail in the Honda Odyssey is meticulous, with refined stitching in various areas.



Aircon outlets in the set of seats ensure that all the ride in cool comfor









ond and third row bassengers enjoy




Enjoy greater utility space fit for the storage needs of families and even companies.

Specifications may vary from model shown

NO COMPROMISE

Safety is everything when it comes to driving with the whole family on board. All the driving support functions of the all-new Odyssey have evolved to enhance your peace of mind. Advanced features include the ability to detect various hazards, while the Cross Traffic Monitor further enhances safety.



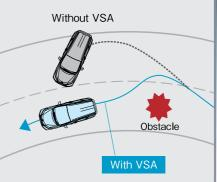
The multi-view camera system offers a composite view of the car's surroundings through multiple wide-angle views on the vehicle's navigation screen.

The Blind Spot Information beeps if there's an approaching vehicle, and an indicator light will appear on the side view mirror.



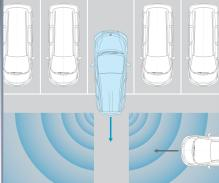
C. Alling I

A total of 6 SRS Airbags – Dual Front i-SRS Airbags and i-SRS Side Airbags in the first row, and Side Curtain Airbags all the way to the third row – give the driver and all passengers optimal protection.



The Vehicle Stability Assist[™] (VSA[™]) system regulates the engine's output and selectively applies the brakes, helping you maintain traction on slippery roads. During cornering, VSA[™] helps bring the car back on track when it deviates from its correct path.





While reversing, the Cross Traffic Monitor detects and warns drivers of approaching vehicles with a danger signal sound.





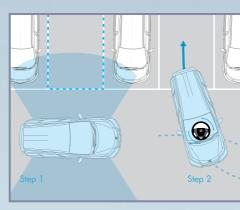
Honda's new Earth Dreams[™] 2.4-litre DOHC i-VTEC[®] system is a breakthrough technology that works by improving thermal efficiency and minimising friction. With direct fuel injection to maximise acceleration, the powerplant offers even better output, torque, and fuel economy than ever.



The intuitive touchscreen control panel gives you convenient access to the premium audio system and many other features.



The new Electrostatic Touch Climate Control Panel keeps the cabin temperature perfect in all weather conditions, every time.



The Honda Smart Parking Assist System automatically analyses camera images, calculates the parking space boundary and provides steering inputs to support the driver in parking the vehicle.



With the Odyssey's dual USB inputs, you can stream music from your iPod via USB or Bluetooth®, while charging your mobile device on the go.

BUILT TO BE A BENCHMARK

The Honda Odyssey comes with groundbreaking technology to keep you connected, and innovative conveniences to keep you comfortable. Featuring the new Earth Dreams[™] 2.4-litre DOHC i-VTEC[®] engine for exhilarating performance, high fuel efficiency and a quieter drive wherever you go.

> a. Whenever you feel like going for a ride, simply utilise the Smart Entry & Push Button Start system for keyless access.

b. Drive more efficiently with Eco Assist[™], a feedback system that guides you to use less fuel. For extra help to drive green, simply engage ECON mode.

Specifications may vary from model shown.

ODYSSEY SPECIFICATIONS

DESCRIPTION		Odyssey EXV	Odyssey EX
Overall Dimensions (mm)		4830(L) × 1820(W) × 1695(H)	4830(L) × 1800(W) × 1695(H)
Wheelbase (mm)		2900	2900
Tread (mm)	- Front (mm)	1560	1560
fredd (mm)	- Rear (mm)	1560	1560
Ground Clearance (mm)	itear (iiiii)	150	150
Curb Weight (kg)		1855	1769
Turning Radius at Wheel Centre (m)		5.4	5.4
		0.4	0.4
TRANSMISSION			
AT Clutch Type		Torque converter with lock-up clutch	Torque converter with lock-up clutch
AT Transmission Type		Continuously Variable Transmission	Continuously Variable Transmission
STEERING			
Туре		Rack and Pinion, Electric Power Assist	Rack and Pinion, Electric Power Assist
Electric Power Steering		\checkmark	\checkmark
Motion Adaptive EPS		\checkmark	\checkmark
Tilt & Telescopic Adjustment		\checkmark	\checkmark
BRAKE SYSTEM			
Brake Type	- Front	Ventilated Discs	Ventilated Discs
	- Rear	Solid Discs	Solid Discs
SUSPENSION			
Suspension Type	- Front	MacPherson Strut	MacPherson Strut
	- Rear	Torsion Beam	Torsion Beam
TYRES AND WHEELS			
Tyre Size		215/55R17	215/55R17
Wheel Size/Type		17 x 7 JJ AL	17 x 7 JJ AL
ENGINE AND TRANSMISSION Earth Dreams [™] Engine		\checkmark	\checkmark
Earth Dreams™ CVT		\checkmark	\checkmark
Smart Paddle Shift System		•	
· · · · · · · · · · · · · · · · · · ·		Ŷ	N CONTRACTOR OF
(ruise (ontrol			
Cruise Control		\checkmark	\checkmark
Amplitude Reactive Damper			\checkmark
Amplitude Reactive Damper 17" Alloy Wheels		\checkmark	\checkmark
Amplitude Reactive Damper 17" Alloy Wheels Engine Type		√ √ Water Cooled, In-line 4 cylinders, 4-stroke DOHC i-VTEC [®]	✓ ✓ Water Cooled, In-line 4 cylinders, 4-stroke DOHC i-VTE
Amplitude Reactive Damper 17" Alloy Wheels Engine Type Fuel Type System		✓ ✓ Water Cooled, In-line 4 cylinders, 4-stroke DOHC i-VTEC [®] PGM-FI	✓ ✓ Water Cooled, In-line 4 cylinders, 4-stroke DOHC i-VTE PGM-FI
Amplitude Reactive Damper 17" Alloy Wheels Engine Type Fuel Type System Bore x Stroke (mm)		✓ ✓ Water Cooled, In-line 4 cylinders, 4-stroke DOHC i-VTEC® PGM-FI 87 x 99.1	✓ ✓ Water Cooled, In-line 4 cylinders, 4-stroke DOHC i-VTE PGM-F1 87 x 99.1
Amplitude Reactive Damper 17" Alloy Wheels Engine Type Fuel Type System Bore x Stroke (mm) Displacement (cc)		√ √ Water Cooled, In-line 4 cylinders, 4-stroke DOHC i-VTEC® PGM-FI 87 x 99.1 2356	✓ ✓ Water Cooled, In-line 4 cylinders, 4-stroke DOHC i-VTE PGM-F1 87 x 99.1 2356
Amplitude Reactive Damper 17" Alloy Wheels Engine Type Fuel Type System Bore x Stroke (mm) Displacement (cc) Compression Ratio		✓ ✓ Water Cooled, In-line 4 cylinders, 4-stroke DOHC i-VTEC® PGM-FI 87 x 99.1 2356 10.1:1	 ✓ ✓ Water Cooled, In-line 4 cylinders, 4-stroke DOHC i-VTE PGM-F1 87 x 99.1 2356 10.1:1
Amplitude Reactive Damper 17" Alloy Wheels Engine Type Fuel Type System Bore x Stroke (mm) Displacement (cc) Compression Ratio Maximum Power (kW(PS)/rpm)		✓ ✓ Water Cooled, In-line 4 cylinders, 4-stroke DOHC i-VTEC® PGM-FI 87 x 99.1 2356 10.1:1 129 (174) / 6200	 ✓ ✓ Water Cooled, In-line 4 cylinders, 4-stroke DOHC i-VTE PGM-FI 87 x 99.1 2356 10.1:1 129 (174) / 6200
Amplitude Reactive Damper 17" Alloy Wheels Engine Type Fuel Type System Bore x Stroke (mm) Displacement (cc) Compression Ratio		✓ ✓ Water Cooled, In-line 4 cylinders, 4-stroke DOHC i-VTEC® PGM-FI 87 x 99.1 2356 10.1:1	 ✓ ✓ Water Cooled, In-line 4 cylinders, 4-stroke DOHC i-VTE PGM-F1 87 x 99.1 2356 10.1:1
Amplitude Reactive Damper 17" Alloy Wheels Engine Type Fuel Type System Bore x Stroke (mm) Displacement (cc) Compression Ratio Maximum Power (kW(PS)/rpm)		✓ ✓ Water Cooled, In-line 4 cylinders, 4-stroke DOHC i-VTEC® PGM-FI 87 x 99.1 2356 10.1:1 129 (174) / 6200	 ✓ ✓ Water Cooled, In-line 4 cylinders, 4-stroke DOHC i-VTE PGM-F1 87 x 99.1 2356 10.1:1 129 (174) / 6200
Amplitude Reactive Damper 17" Alloy Wheels Engine Type Fuel Type System Bore x Stroke (mm) Displacement (cc) Compression Ratio Maximum Power (kW(PS)/rpm) Maximum Torque (N-m(kgm)/rpm)		✓ ✓ Water Cooled, In-line 4 cylinders, 4-stroke DOHC i-VTEC® PGM-FI 87 x 99.1 2356 10.1:1 129 (174) / 6200	 ✓ ✓ Water Cooled, In-line 4 cylinders, 4-stroke DOHC i-VTE PGM-F1 87 x 99.1 2356 10.1:1 129 (174) / 6200
Amplitude Reactive Damper 17" Alloy Wheels Engine Type Fuel Type System Bore x Stroke (mm) Displacement (cc) Compression Ratio Maximum Power (kW(PS)/rpm) Maximum Torque (N-m(kgm)/rpm) TECHNOLOGY	itch	 ✓ ✓ Water Cooled, In-line 4 cylinders, 4-stroke DOHC i-VTEC[®] PGM-FI 87 x 99.1 2356 10.1:1 129 (174) / 6200 225 (22.9) / 4000 	 ✓ ✓ Water Cooled, In-line 4 cylinders, 4-stroke DOHC i-VTE PGM-F1 87 x 99.1 2356 10.1:1 129 (174) / 6200 225 (22.9) / 4000
Amplitude Reactive Damper 17" Alloy Wheels Engine Type Fuel Type System Bore x Stroke (mm) Displacement (cc) Compression Ratio Maximum Power (kW(PS)/rpm) Maximum Torque (N-m(kgm)/rpm) TECHNOLOGY ECON Mode, Eco Assist	itch	 ✓ ✓ Water Cooled, In-line 4 cylinders, 4-stroke DOHC i-VTEC[®] PGM-FI 87 x 99.1 2356 10.1:1 129 (174) / 6200 225 (22.9) / 4000 	 ✓ ✓ Water Cooled, In-line 4 cylinders, 4-stroke DOHC i-VTE PGM-F1 87 x 99.1 2356 10.1:1 129 (174) / 6200 225 (22.9) / 4000
Amplitude Reactive Damper 17" Alloy Wheels Engine Type Fuel Type System Bore x Stroke (mm) Displacement (cc) Compression Ratio Maximum Power (kW(PS)/rpm) Maximum Torque (N-m(kgm)/rpm) TECHNOLOGY ECON Mode, Eco Assist 7" Display Audio, 6 Speakers, Audio Sw	itch	✓ ✓ ✓ Water Cooled, In-line 4 cylinders, 4-stroke DOHC i-VTEC® PGM-FI 87 x 99.1 2356 10.1:1 129 (174) / 6200 225 (22.9) / 4000 ✓ ✓ ✓ ✓ ✓	✓ ✓ ✓ ✓ Water Cooled, In-line 4 cylinders, 4-stroke DOHC i-VTE PGM-F1 87 x 99.1 2356 10.1:1 129 (174) / 6200 225 (22.9) / 4000 ✓
Amplitude Reactive Damper 17" Alloy Wheels Engine Type Fuel Type System Bore x Stroke (mm) Displacement (cc) Compression Ratio Maximum Power (kW(PS)/rpm) Maximum Torque (N-m(kgm)/rpm) TECHNOLOGY ECON Mode, Eco Assist 7" Display Audio, 6 Speakers, Audio Sw Bluetooth® HFT	iich	✓ ✓ ✓ Water Cooled, In-line 4 cylinders, 4-stroke DOHC i-VTEC® PGM-FI 87 x 99.1 2356 10.1:1 129 (174) / 6200 225 (22.9) / 4000 ✓	✓ ✓ ✓ ✓ Water Cooled, In-line 4 cylinders, 4-stroke DOHC i-VTE PGM-F1 87 x 99.1 2356 10.1:1 129 (174) / 6200 225 (22.9) / 4000 ✓



DESCRIPTION	Odyssey EXV	Odyssey EX
FUEL CONSUMPTION		
Fuel Consumption (L/100km)	7.9	7.9
CO ₂ Emissions (g/km)	187	187
Fuel Tank (litre)	55	55
PREMIUM		
Aero Body Kit	\checkmark	-
LED Day Running Lights	 ✓	\checkmark
LED Day Komming Lights LED Rear License Bulb	v √	▼
LED Front Map Lights	\checkmark	\checkmark
LED From Map Lights LED Rear Reading Lamps	×	N
LED Courtesy Lights on Front Doors	\checkmark	\checkmark
Auto Dimming Rear View Mirror	\sim	N
Electrostatic Touch Climate Control Panel	$\overline{\checkmark}$	\checkmark
AC Outlets on 2nd and 3rd Rows	\checkmark	\sim
	×	✓
LUXURY		
Sunroof	\checkmark	-
Cradle Seats 2nd Row	\checkmark	-
Ottoman 2nd Row	\checkmark	-
Dual Power Sliding Doors	\checkmark	\checkmark
Super Heat Rejection Green Glass	\checkmark	\checkmark
Water Dispersing Glass (front windows)	\checkmark	-
Hydrophilic Side Mirror Glass	\checkmark	\checkmark
Front Windscreen with Half Shade	\checkmark	-
Front Windscreen Acoustic Glass	\checkmark	\checkmark
Leather-trimmed Steering Wheel	\checkmark	\checkmark
Factory-fitted Leather Upholstery	\checkmark	-
8-way Powered Driver's Seat	\checkmark	\checkmark
4-way Powered Front Passenger Seat	\checkmark	-
Front Vanity Mirror with Lamp	\checkmark	\checkmark
Conversation Mirror	\checkmark	-
Door Lining Sunshade (rear door)	\checkmark	-
Rear Accessories Socket	\checkmark	\checkmark
SAFETY		
6 SRS Airbags	\checkmark	\checkmark
Anti-locking Brake System/ Electronic Brake Force Distribution		
Vehicle Stability Assist [™] System	\checkmark	· · · · · · · · · · · · · · · · · · ·
Hill Start Assist	\checkmark	\checkmark
Multi-view Camera System	 ✓	_
Blind Spot Information	\mathbf{v}	-
Smart Parking Assist System	\checkmark	-
Auto Headlamp Control	$\overline{\mathbf{v}}$	-
Active Cornering Lights	\checkmark	-
Headlamp Auto OFF Timer	\sim	
Front Fog Lights	\checkmark	-
LED Tail Lamps	\checkmark	-
Auto Door Locking	\checkmark	\checkmark
Security System	\checkmark	\checkmark
Engine Immobiliser	\checkmark	\checkmark
LED Headlamps	\checkmark	-





Carnelian Red Pearl (R-543P)



Glamorous Mauve Pearl (RP-47P)



Crystal Black Pearl (NH-731P)





Modern Steel Metallic (NH-797M)

White Orchid Pearl (NH-788P)





Super Platinum Metallic (NH-704M)

Specifications may vary from model shown.





For more information, **visit www.honda.com.sg** or any **Kah Motor Showroom**. 255 Alexandra Road Singapore 159937 | 370 Ubi Road 3 Singapore 408651 | 6840 6888 Mon to Sat 9am – 7pm, Sun 10am – 7pm