

The Power of Dreams

Better value motoring

Honda does not support the usual industry practice of special offers, demonstrator sales or

everyone. It means you can that meets your needs.

If you'd like help with purchasing your new Odyssey, you'll find extra assistance available from Honda Finance.

Honda Lease Direct

Leasing your new Odyssey could make good financial sense. Fixed monthly payments will simplify your cash flow planning and all maintenance is covered.

competitive lease rates and the reassurance of dealing with a lease company that knows its cars inside out. Honda Lease Direct can tailor a lease solution to your needs, leaving you to relax and simply enjoy driving your new Odyssey.

Honda on the web

independently-supplied comparison charts to make your purchasing decision easier.

How to contact us

Tel: 0800 255 666

Fax: 0-9-262 3247

Honda New Zealand Limited

105 Wiri Station Road

P0 Box 97-340


South Auckland Mail Centre

Specifications and features listed are accurate at the time of printing (January 2002). Honda New Zealand Limited reserves the right to change specifications at any time without prior notice. Some vehicles may be shown with optional equipment and illustrated examples may differ slightly from New Zealand specification. Paint and trim colours shown may differ from actual colours due to limitations of the printing process.

December 2001 (2002 YM). Part No. 09008 S3N-02

© Honda New Zealand Limited.

Printed in New Zealand on recycled paper.





For those with greater expectations in comfort and driveability

Today's fast-paced world belongs to enterprising people with dreams and drive energetic individuals who expect more of everything in life. But do traditional vehicles however prestigious - provide real creative liberation for those with dynamic lifestyles and discriminating tastes? At Honda, we envisage innovative solutions for the most exhilarating motoring enjoyment.

The result is a vehicle of premium sedan comfort and refined driveability. Spacious and versatile, with uncommon agility and advanced safety protection. Experience the powerful 3.0 V6 L or sporty 2.3 VTEC that capture the Honda racing spirit for a new generation of driving enthusiasts.

The Honda Odyssey.

A spacious setting for freedom of choice









Seating and cargo variations are almost unlimited, making Odyssey a true multi-purpose vehicle.



Honda wants each passenger to share the motoring pleasure with the driver. The Odyssey offers more flexibility with a spacious cabin, accommodating up to seven people. Behind luxurious front seats, the second row "easy chairs" provide relaxing room for up to three people. These slide backwards and forwards for extra legroom and easy access to the rear. In the third row a "lounge" sofa seats two passengers in comfort.



(right) Personal space abounds, with a large dual-level glove box, ample cupholders and plenty of pockets for large and small items.

(below) Powerful dual air conditioning provides rear overhead vents and separate controls.




















Ingenious automatic gearshift position The Sequential SportShift gear lever is mounted on the instrument console panel, rather than the floor or steering column, for

High Performance driving



The new Odyssey V6 engine achieves efficient torque at low-to-mid range speeds by combining VTEC engineering with a newly refined high inertia supply intake manifold and electronic switching system. In addition, the 2.3 engine's refinements in compression ratio, intake and exhaust systems, combustion chamber and shape of ports contribute to greater combustion efficiency in action.



Just move the shift lever from the ATmode (left) to the sequential mode (right). Then, upshift by moving the lever to (+) and downshift by pulling the lever to (-). Sequential shifting takes less than half the time of shifting in the AT mode.

this class of vehicle.



The result is instant access to the sportiest drive available in



environments - one for high torque in the low-to-mid-range rpm, the other for ultra-high power at high rpm. The result is responsive performance through the entire rpm range.



How VTEC Operates.

VTEC switches between two combustion





Engine refinements drastically reduce CO (carbon monoxide) HC (hydrocarbons), and NOx (nitrogen oxides) to a mere fraction of permissable levels, without affecting engine performance. The new Odyssey incorporates LEV technology.

At low and high speeds, in city streets and on highways, under the most demanding conditions the Odyssey performs beyond your greatest expectations.

Honda VTEC engineering in both the silkysmooth 3.0-litre V6 and sporty 2.3-litre model yields responsive acceleration with exceptional fuel economy and luxury car refinement.

Handling is more than a match for the performance. Sophisticated double-wishbone suspension provides roadholding that shames many a conventional sedan, along with superb ride comfort whether empty or laden.

The Style to Move You

The sleek Odyssey brings a new level of aerodynamic efficiency to this class of car. It's angled hood, bold low stance, and sweeping side lines are expressly designed to minimise air resistance. Streamlined in exterior proportions, expansive in cabin dimensions, every element of performance from the agile manoeuverability, to precision braking control and cabin tranquility, contributes to peace of mind and lasting pride of ownership. In its style and performance the Odyssey reflects enduring Honda excellence for a new era of motoring pleasure.






Solid rear discs

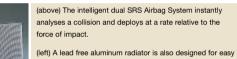
Large disc brakes bring greater assurance to precision braking performance. While the EBD (Electronic Brake force Distribution) system helps to improve control.

A comprehensive sense of protective care









recycling and eco-protection.

(left) Trichloroethane-free bumpers and a high percentage of PP/PE components are designed for easy dismantling and marked for simplified recycling. This makes it easy to reuse precious resources in new applications.



Strong basis for satisfaction

From its highly rigid reinforced frame to its strengthened tailgate, the Odyssey is engineered for solid driveability and extra quietness.

Just as Honda pursues high performance and responsive handling for your driving pleasure, we also seek the most advanced safety and environmental protection for your security. The Odyssey reflects decades of evolutionary progress in active safety, along with comprehensive passive protection that meets our own stringent tests, surpassing even the toughest governmental standards. Honda G-Force technology moderates the effect of an unavoidable collision - softening impact energy to help safeguard cabin integrity and passenger well-being. Special bumper, hood, and wiper structures help reduce the risk of pedestrian injury. The interior provides the

latest safety protection, including 3-point ELR seatbelts for all rows, smart SRS airbags that react to collision force, door lining pads and an impact-absorbing ceiling pad, as well as highly rigid body construction. In addition, the clean running Odyssey is equipped with Honda's latest low-emission technology, together with recyclable parts and eco-friendly air conditioning. It's all part of Honda's constant commitment to quality of life.



COLOUR OPTIONS

Eternal Blue

Marble Beige

Firepepper Red

Signet Silver

Noble Green

Premium White

ACCESSORIES



- * Genuine Alarm
- * 10 Disc CD Stacker
- * Rear Reversing mirror
- * Tonneau cover
- * Rear Spoiler
- * Towbar
- * Protector Rear Bumper
- * Door Visor (set)
- * Gold Emblem Set
- * Reversing Sensors * Grey/Beige Mats
- * Woodgrain console
 - Door
 - Trav
 - Gear Knob
 - Steering Wheel



3.0 litre 24-valve six cylinder aluminium engine Maximum power 110kW @ 5,800 rpm and maximum torque 206 Nm @ 4,800 rpm Maximum power 154kW @ 5,800 rpm and maximum torque 270 Nm @ 5,000 rpm VTEC (Variable Valve Timing with Electronic Lift Control) performance enhancing technology LEV (Low Emission Vehicle) rating 91-octane regular unleaded fuel. 65 litre tank capacity 4-speed Sportshift auto with lock-up clutch and Grade Logic Control 5-speed Sportshift auto with lock-up clutch and Grade Logic Control Front Double Wishbone suspension and rear Link Double Wishbone suspension with front and rear stabiliser bars Speed sensitive power-assisted rack and pinion steering Power-assisted front and rear disc brakes Allov 16x6 wheels with 215/60 R16 SAFETY & SECURITY Engine immobiliser and remote central locking on all doors G-Force control technology bodyshell for maximum passenger protection ABS anti-lock braking system with Electronic Brake Distribution Driver and Passenger front i-SRS intelligent airbags Side intrusion beams Child restraint top tether anchor points, rear childproof door locks Seatbelts (1st row) 3-point ELR with pretensioner and load limiter (2nd row) 3-point ELR x2 plus 2 point manual (2nd row) 3-point ELR x2 (3rd row) 3-point ELR x2 EXTERIOR Body coloured bumpers with chrome inserts Black power retractable door mirrors Body coloured power retractable door mirrors Front under spoiler Large halogen headlights Front fog lights Rear wiper with washer Body coloured side sills and mud flaps INTERIOR Seating capacity 6 Retractable fold-down 3rd row bench seat Foldable split 2nd row bench sliding seat 'Captain' style second row individual seats Velour interior Leather interior Power windows Cruise control Tilt adjustable power steering Dual air conditioning AM/FM single in-dash CD player Steering wheel audio controls DIMENSIONS Overall Length (mm) 4,835 1,800 Overall Width (mm) Overall Height (mm) 1.635 1.630 5.74 Turning circle - radius at wheel (metres) 5.73 Boot capacity (VDA litres) 242 242

Odyssey

Odyssey V6-L

ODYSSEY SPECIFICATIONS

2.3 litre 16-valve four cylinder inline aluminium engine

MECHANICAL

^{*}Accessories available in both V6 and 2.3I models