

# MAZDA2



# CONTENTS

- 03 Introduction
- 04 Interior Design
- 05 Exterior Design
- 06 Technology/Connectivity
- 07 Performance
- 08 Safety as Standard
- 09 Trims

- 10 Exterior Colours
- 11 G15 Pure
- 12 G15 Evolve
- 13 G15 GT
- 14 Specifications
- 24 Mazda Care
- 25 Contact





# STEP UP TO NEW MAZDA2

The time has come to step up to a car designed to take you to where you want to be. One that moves with an unprecedented level of style, sophistication as well as the very latest in safety and technology. One that represents your new beginning. It's time to step up to New Mazda2.









STYLE THAT DISTINGUISHES

Taking a 'less is more' approach to exterior design, New Mazda2 conveys a strong sense of quality and elegance that's well above its peers. The front grille has been refined and extended to give a sense of width, while the brand new wheel design and colours create a sense of poise and capability from front to back.





# CONNECTIVITY THAT DOESN'T COMPROMISE

Every piece of technology within New Mazda2 has been engineered around effortless convenience. Access your world with Apple CarPlay®§ and Android® Auto§ now standard across the range. Choose your settings via MZD Connect's intuitive commander dial. While at night, the rearview mirror automatically adjusts and dims itself if it detects a high beam.

§ Please check the compatibility of your device (particularly your mobile phone) with the specific Mazda vehicle you intend to purchase as not all devices operate correctly. Visit www. mazda.com.au/Bluetooth or consult your Mazda Dealer for further information.



PERFORMANCE THAT TAKES CHARGE

With the evolution to the Skyactiv-G 1.5L engine, New Mazda2 delivers a new standard of drive. You'll love the fuel economy as well as the increased torque and faster engine response really helping you take charge. All while reducing harmful substances in exhaust emission.

# SAFETY THAT'S A STEP AHEAD

New Mazda2 is equipped with the latest enhancements to our safety technologies to ensure even greater peace of mind. Lane-keep Assist (LAS) alerts the driver if they are deviating from their lane and provides gentle steering assistance to help them get on track. While Smart City Brake Support (SCBS), Blind Spot Monitoring (BSM) and Traffic Sign Recognition System (TSRS) are also standard across the range, which means you can enjoy a drive that's full of confidence.


















Navy blue/black cloth (G15 Evolve)



Blue grey leather# with grey Grand Luxe®^ synthetic suede (G15 GT)

# SURROUND YOURSELF WITH QUALITY

To maintain the feeling of considered design throughout the cabin, luxurious materials from the seats adorn the door trims and centre dashboard. Beautiful to touch and to admire, these trims create a stylish, fresh ambience that speaks to New Mazda2's modern styling.


<sup>#</sup> Leather interior includes some Maztex material on selected high-impact surfaces.

<sup>^</sup> Grand Luxe® is a registered trademark of Seiren Co., Ltd.











Snowflake White Pearl Mica

Sonic Silver Metallic

Eternal Blue Mica


Soul Red Crystal Metallic<sup>^</sup>

# CHOOSE YOUR COLOUR

Fusing the hard appearance of metal with a glossy smoothness, the newly developed Polymetal Grey Metallic comes exclusive to the hatch and changes colour depending on the light, accentuating beautiful lines of bodywork.



Machine Grey Metallic<sup>^</sup>



Jet Black Mica



Polymetal Grey Metallic^†



Deep Crystal Blue Mica†





## MAZDA2 G15 PURE - HATCH & SEDAN

- 15 inch alloy wheels
- » Headlamps (LED)
- Power mirrors (body coloured, electric folding)
- » Seat trim: Brown/black cloth
- » Front seats with: height adjustment (driver) and seat back pocket (passenger)
- » Rear seats with: 60/40 split fold backrest
- » Air-conditioning
- » Cruise control
- » Leather-wrapped: gear shift knob, handbrake handle and steering wheel
- » Power windows
- » Tilt and telescopic adjustable steering wheel
- > Trip computer

- >> Vanity mirrors (front)
- » Wipers (front) 2-speed with variable intermittent function
- >> 7-inch full colour touch screen display (MZD Connect)
- » Apple Carplay® and Android® Auto
- Audio system with: AM/FM tuner, DAB+ digital radio and 6 speakers
- Bluetooth® hands-free phone and audio capability§
- » Multi-function commander control
- Steering wheel-mounted audio controls
- » USB-audio input port (iPod compatible)
- » Advanced keyless push-button engine start

- » Airbags SRS: front (driver and passenger), side (front) and curtain (front and rear)
- » Anti-lock Braking System (ABS)†
- » Blind Spot Monitoring (BSM)<sup>†</sup>
- » Dynamic Stability Control (DSC)†
- Emergency Stop Signal (ESS)<sup>†</sup>
- G-Vectoring Control Plus (GVC-Plus)<sup>†</sup>
- » Hill Launch Assist (HLA)†
- Parking sensors (rear)
- » Rear Cross Traffic Alert (RCTA)<sup>†</sup>
- » Reverse camera
- Smart City Brake Support-Forward (SCBS-F) with pedestrian detection<sup>†</sup>
- Smart City Brake Support-Reverse (SCBS-R)<sup>†</sup>

## **POWERTRAIN**

- 1.5 litre in-line 4 cylinder16 valve DOHC S-VT petrol(Skyactiv-G) with i-stop
- » Compression ratio: 13.0:1
- » Drivetrain: FWD

- Maximum power:82kW @ 6,000rpm
- Maximum torque: 144Nm @ 4,000rpm

- Fuel consumption (combined):
   5.4 l/100km\* (man) or
   5.3 l/100km\* (auto)
- » Transmission: 6-speed manual (Skyactiv-MT) or 6-speed auto (Skyactiv-Drive)

§ Please check the compatibility of your Bluetooth® device (particularly your mobile phone) with the specific Mazda vehicle you intend to purchase as not all devices operate correctly. Visit www.mazda.com.au/Bluetooth or consult your Mazda Dealer for further information. † i-Activsense, other safety technologies and driver-assistance features do not replace the driver's judgement, and should not be used in place of skilled and safe driving practices. It is the driver's sole responsibility to monitor vehicle surroundings and conditions and comply with all applicable laws at all times. \*Combined fuel consumption figures are based on ADR 81/02 test results. They are useful in comparing the fuel consumption of different vehicles. They may not be the fuel consumption achieved in practice. This will depend on traffic, road conditions and how the vehicle is driven.





# MAZDA2 G15 EVOLVE HATCH - ADDITIONAL TO G15 PURE

- 16 inch alloy wheels
- » Daytime running lamps (LED)
- » Headlamps auto on/off function
- » Power mirrors (body coloured, auto folding)
- Shark fin antenna
- » Exhaust extension (chrome)
- Seat trim: Navy blue/black cloth
- » Active Driving Display
- Air-conditioning (climate control)

- Satellite navigation
- Wipers (front) 2-speed with rain-sensing function

# **POWERTRAIN**

- 1.5 litre in-line 4 cylinder
   16 valve DOHC S-VT petrol
   (Skyactiv-G) with i-stop
- Compression ratio: 13.0:1
- » Drivetrain: FWD

- Maximum power: 82kW @ 6,000rpm
- Maximum torque: 144Nm @ 4,000rpm

- Fuel consumption (combined):5.3 I/100km\* (auto)
- > Transmission: 6-speed auto (Skyactiv-Drive)



#### **ON DISPLAY**

The full-colour Active Driving Display presents only the most relevant information in the simplest fashion for you to see.



#### DIM THE LIGHTS

The auto-dimming rearview mirror detects the headlights of vehicles behind you, and if they're stronger than a preset level, automatically changes reflectivity to reduce glare.



#### **NEW ALLOY DESIGN**

These stylish alloy wheels will give your Mazda2 a striking street presence.

\*Combined fuel consumption figures are based on ADR 81/02 test results. They are useful in comparing the fuel consumption of different vehicles. They may not be the fuel consumption achieved in practice. This will depend on traffic, road conditions and how the vehicle is driven.





### MAZDA2 G15 GT - HATCH & SEDAN

# HATCH – ADDITIONAL TO G15 EVOLVE

- Blue grey leather\* with grey Grand Luxe\* synthetic suede
- > 360° View Monitor
- » Advanced keyless entry
- » Mazda Radar Cruise Control (MRCC)<sup>†</sup>
- Parking sensors (front)

#### SEDAN – ADDITIONAL TO G15 PURE

- » 16 inch alloy wheels
- Daytime running lamps (LED)
- » Headlamps auto on/off function
- Power mirrors (body coloured, auto folding)
- Exhaust extension (chrome)
- » Blue grey leather# with grey Grand Luxe®^ synthetic suede
- Active Driving Display

- » Air-conditioning (climate control)
- » Satellite navigation
- Wipers (front) 2-speed with rain-sensing function
- 360° View Monitor†
- Parking sensors (front)
- Advanced keyless entry
- » Mazda Radar Cruise Control (MRCC)<sup>†</sup>

# POWERTRAIN – SEE G15 EVOLVE



#### **KEEP A SAFE DISTANCE**

Mazda Radar Cruise Control (MRCC) automatically maintains a safe distance from the car ahead.



#### SEE IT ALL

Four separate cameras give you a complete 360° view, helping you detect objects nearby, minimise blind spots and avoid potential danger.



#### **GO KEYLESS**

Smart keyless entry means as long as you're carrying the key, you enter just by pressing a button on either front door.

# Leather interior includes some Maztex material on selected high-impact surfaces. ^ Grand Luxe® is a registered trademark of Seiren Co., Ltd. † i-Activsense, other safety technologies and driver-assistance features do not replace the driver's judgement, and should not be used in place of skilled and safe driving practices. It is the driver's sole responsibility to monitor vehicle surroundings and conditions and comply with all applicable laws at all times.

Bore and stroke (mm)  Compression ratio  13.0:1	
Drivetrain	
Emissions standard  Euro stage V	
Engine capacity (cc)	
Engine type  1.5 litre in-line 4 cylinder 16 valve DOHC S-VT petrol (Skyactiv-G) with i-stop	
Fuel consumption (I/100km)*: Combined (manual/auto) 5.4/5.3	
Extra urban (manual/auto) 4.7/4.6	
Urban (manual/auto) 6.7/6.5	
Fuel system  Electronic direct injection	
Fuel tank capacity (litres)	
Gear ratio - Manual/Auto: 1st 3.583/3.529	
2nd 1.904/2.025	
3rd 1.290/1.348	
4th 1.028/1.000	
5th 0.837/0.742	
6th 0.680/0.594	
Reverse 3.416/2.994	
Final drive 4.105/4.319	
Maximum power (kW @ rpm) 82 @ 6,000	
Maximum torque (Nm @ rpm) 144 @ 4,000	
Recommended fuel Unleaded (91RON or higher) or E10	
Throttle control  Electronic (drive-by-wire)	
Transmission: Manual 6-speed Skyactiv-MT	
Auto 6-speed Skyactiv-Drive	

<sup>\*</sup> Combined fuel consumption figures are based on ADR 81/02 test results. They are useful in comparing the fuel consumption of different vehicles. They may not be the fuel consumption achieved in practice. This will depend on traffic, road conditions and how the vehicle is driven.

Model Availability		G15 Pure	G15 Evolve	G15 GT		
Hatch	1.5L I4 Petrol/6-speed Manual		_	_		
	1.5L 14 Petrol/6-speed Auto					
Sedan	1.5L I4 Petrol/6-speed Manual			—		
	1.5L 14 Petrol/6-speed Auto		_			
Dimensions						
Hatch		G15 Pure	G15 Evolve	G15 GT		
Ground clearance laden (mm)			143			
Ground clearance unladen (mm)			152			
Overall length (mm)						
Overall width (mm)		1,695				
Overall height (excluding antenna)	(mm)	1,495				
Track (mm):	Front		1,495			
	Rear					
Wheelbase (mm)						
Sedan		G15 Pure	G15 Evolve	G15 GT		
Ground clearance laden (mm)		140	_	140		
Ground clearance unladen (mm)		150	_	150		
Overall length (mm)		4,340	_	4,340		
Overall width (mm)		1,695	_	1,695		
Overall height (mm)		1,470	_	1,470		
Track (mm):	Front	1,495	_	1,495		
	Rear	1,485	_	1,485		
Wheelbase (mm)		2,570	_	2,570		

 $<sup>\</sup>bullet = Standard, --= Not available.$ 

Chassis and Powertrain Technologies		G15 Pure	G15 Evolve	G15 GT		
Automatic transmission drive selection						
Automatic transmission kickdown switch		•				
Electric power assist steering						
Hill Launch Assist (HLA)						
i-stop						
Skyactiv-Body						
Skyactiv-Chassis						
Skyactiv-Vehicle Dynamics - G-Vectoring Co	ontrol Plus (GVC-Plus)					
Chassis		G15 Pure	G15 Evolve	G15 GT		
Brake diameter (mm):	Front	258				
	Rear					
Brake type:	Front	Ventilated disc				
	Rear	Drum				
Steering type		Electric power assist steering				
Suspension:	Front		MacPherson strut			
	Rear		Torsion beam -			
Turning circle kerb to kerb (m)		9.4	9.8	9.8		
Tyre size		185/65 R15	185/60 R16	185/60 R16		
Tyre index		88T	86H	86H		
Wheel size		15 x 5.5 J	16 x 5.5 J	16 x 5.5 J		
Wheel type		Alloy				
Tyre size (spare)			T125/70 D15			
Wheel size (spare)		15 x 4.0T				
Wheel type (spare)		Temporary (steel	)			

 $<sup>\</sup>bullet$  = Standard.

# Weights and Capacities

Hatch		G15 Pure	G15 Evolve	G15 GT
Cargo room volume VDA (litres)			250	
Kerb weight (kg):	Manual	1,050	_	_
	Auto		1,070	
Towing capacity <sup>¶</sup> (kg):	Braked		900	
	Unbraked		500	
Tow-ball download maximum (kg)			50	

Sedan		G15 Pure	G15 Evolve	G15 GT	
Cargo room volume VDA (litres)		440	_	440	
Kerb weight (kg):	Manual	1,060	_	_	
	Auto	1,090	_	1,090	
Towing capacity <sup>¶</sup> (kg):	Braked	N/A			
	Unbraked	N/A			
Tow-ball download maximum (kg)		N/A			

<sup>-</sup> = Not available.

<sup>¶</sup> When fitted with a Mazda Genuine Towing kit. Subject to State and Territory regulations.

Exterior	G15 Pure	G15 Evolve	G15 GT
Daytime running lamps (LED)	_		
Door handles (body coloured)			
Exhaust extension (chrome)	_		
Green-tinted windscreen, side and rear windows			
Headlamps (LED)			
Headlamps with auto on/off function	_		
Exterior mirrors with power adjustment			
Exterior mirrors with power folding function		_	
Exterior mirrors with auto folding function	_		
Power windows			
Shark fin antenna	_	•*	•*
Window demister (rear)			
Wipers (front) 2-speed with rain-sensing function	_		
Wipers (front) 2-speed with variable intermittent function		—	
Wiper (rear) with intermittent function	•*	•*	•*

 $<sup>\</sup>bullet$  = Standard,  $\bullet$ \* = Standard (Hatch only), - = Not available.

#### Seats

Hatch		G15 Pure	G15 Evolve	G15 GT
Seat trim:	Brown/black cloth		_	_
	Navy blue/black cloth	_		_
	Blue grey leather# with grey Grand Luxe®^ synthetic suede	_	_	
Front seats with:	Adjustable head restraints			
	Height adjustment (driver)			
	Rake and slide adjustment			
	Seat back pocket (passenger)			
Rear seats with:	60/40 split fold backrest			
	Adjustable head restraints			
Sedan		G15 Pure	G15 Evolve	G15 GT
Seat trim:	Brown/black cloth		_	_
	Blue grey leather# with grey Grand Luxe®^ synthetic suede	_	_	
Front seats with:	Adjustable head restraints		_	
	Height adjustment (driver)			
	Rake and slide adjustment			

Rear seats with:

Seat back pocket (passenger)

60/40 split fold backrest

Adjustable head restraints

#Leather interior includes some Maztex material on selected high-impact surfaces.

 $<sup>\</sup>bullet$  = Standard, — = Not available.

<sup>^</sup>Grand Luxe® is a registered trademark of Seiren Co., Ltd.

Interior		G15 Pure	G15 Evolve	G15 GT
Active Driving Display		_		
Air-conditioning			_	
Air-conditioning (climate c	ontrol)	_		
Ambient temperature disp	ay			
Critical function warning li	ghts/chimes			
Cruise control				
Cupholders				
Door bottle holders (front)				
Glove box				
Instrument panel light dim	mer			
Interior illumination:	Cargo room lamp			
	Entry system with delayed fade			
	Map reading spot lamps			
Interior release for fuel fille	r door			
Leather-wrapped:	Gear shift knob			
	Handbrake handle			
	Steering wheel			
Mazda Radar Cruise Contr	ol (MRCC)	_	—	
One touch (up and down)	power window (driver)			
Rear view mirror with auto dimming function		_		
Tachometer and electronic odometer/tripmeter				
Tilt and telescopic adjustat	ole steering wheel			
Trip computer				
Vanity mirrors (front)				

 $<sup>\</sup>bullet$  = Standard, — = Not available.

Infotainment	G15 Pure	G15 Evolve	G15 GT
7-inch full colour touch screen display (MZD Connect)			
AM/FM tuner			
Apple CarPlay®§ and Android® Auto§			
Bluetooth® hands-free phone and audio capability§			
DAB+ digital radio			
Multi-function commander control			
Radio Data System (RDS) program information			
Satellite navigation	_		
Speakers (6)			
Steering wheel-mounted audio controls			
USB-audio input port (iPod compatible)			

 $<sup>\</sup>bullet =$ Standard, - =Not available.

<sup>§</sup> Please check the compatibility of your device (particularly your mobile phone) with the specific Mazda vehicle you intend to purchase as not all devices operate correctly. Visit www. mazda.com.au/Bluetooth or consult your Mazda Dealer for further information.

Safety and Security		G15 Pure	G15 Evolve	G15 GT
360° View Monitor		_	_	
Advanced keyless entry		_	—	
Advanced keyless push-but	tton engine start			
Airbags SRS:	Front (driver and passenger)			
	Side (front)			
	Curtain (front and rear)			
Anti-lock Braking System (A	ABS) <sup>†</sup>			
Blind Spot Monitoring (BSA	$\mathcal{M})^{\dagger}$			
Childproof rear door locks				
Dynamic Stability Control (DSC) <sup>†</sup>				
Electronic Brake-force Distribution (EBD)†				
Emergency Brake Assist (EB	$(AA)^{\dagger}$			
Emergency Stop Signal (ESS	S) <sup>†</sup>			
Engine immobiliser				
High mount stop lamp				
Hill Launch Assist (HLA)†				
ISOFIX child restraint ancho	or points and top tethers			
Lane Departure Warning (L	$DW)^{\dagger}$			
Lane keep Assist System (LAS) <sup>†</sup>				
Left-hand-side convex (wide angle) exterior mirror				
Parking sensors (front) <sup>†</sup>		_	_	
Parking sensors (rear) <sup>†</sup>				
Rear Cross Traffic Alert (RC	CTA)†			

 $<sup>\</sup>bullet =$ Standard, - =Not available.

<sup>†</sup> i-Activsense, other safety technologies and driver-assistance features do not replace the driver's judgement, and should not be used in place of skilled and safe driving practices. It is the driver's sole responsibility to monitor vehicle surroundings and conditions and comply with all applicable laws at all times.

Safety and Security	G15 Pure	G15 Evolve	G15 GT
Remote central locking (2 transmitters)			
Reverse camera <sup>†</sup>			
Seat-belt warning (front and rear)			
Seat-belts 3-point lap-sash (all seats)			
Seat-belts (front) with pretensioners, load-limiters and height adjustable shoulder anchorages			
Side impact door beams			
Smart City Brake Support – Forward/Reverse (SCBS-F/R) <sup>†</sup>			
Traction Control System (TCS) <sup>†</sup>			
Traffic Sign Recognition (TSR) <sup>†</sup>	_		
'Triple H' safety construction with front and rear crumple zones			
Whiplash-minimising front seats			

 $<sup>\</sup>bullet =$ Standard, - =Not available.

<sup>†</sup> i-Activsense, other safety technologies and driver-assistance features do not replace the driver's judgement, and should not be used in place of skilled and safe driving practices. It is the driver's sole responsibility to monitor vehicle surroundings and conditions and comply with all applicable laws at all times.









#### REST ASSURED — YOUR WARRANTY

The quality built into Mazda2 is backed up by a 5 year, unlimited kilometre factory warranty and 6 year panel protection warranty.<sup>#</sup>

## HELP IS AT HAND — MAZDA ROADSIDE ASSISTANCE

Mazda Premium Roadside Assistance is now included with the purchase of all new Mazda vehicles. Whether it's a flat battery, locked-in keys, accident support and flat or damaged tyres, we've got you covered, day or night, city or country. With Mazda Premium Roadside Assistance, help is always there when you need it. (Terms and conditions apply.)

# MAZDA FINANCE — FINANCE, YOUR WAY

Mazda Finance offers flexible finance options to suit you or your business. You can choose from a Mazda Finance Fixed Rate Car Loan or Mazda Assured\*, a loan option that enables you to enjoy a new Mazda more often. Each finance option comes with the reassurance of a Mazda Tailored Rate – an interest rate tailored to your individual circumstances.

#### MAINTAIN THAT ZOOM-ZOOM

Your Mazda2 deserves the best in care. Servicing with Mazda Service Select gives your car the advantage of factory trained Service Technicians and advanced computer diagnostic systems. As well as maintaining your Mazda in A1 condition, you'll also be protecting your vehicle's outstanding resale value.

\*Terms, conditions, fees and charges apply. Mazda Assured Guaranteed Future Value products are available to approved customers of Mazda Finance, a division of Australian Alliance Automotive Finance Pty Limited ABN 63 002 407 703, Australian Credit Licence 513747. At participating dealerships only. \*New 5 year unlimited kilometre warranty available on all brand new vehicles purchased from 1 August 2018. For full terms and conditions please visit https://www.mazda.com.au/owners/warranty/



# For further information, visit mazda.com.au or Freecall 1800 034 411

All care is taken to ensure the accuracy of this brochure and availability of vehicles and features at the time of publication, however, to the extent permitted bylaw, Mazda Australia Pty Ltd will not be liable for any loss suffered or incurred by a purchaser or prospective purchaser if the content is inaccurate or not up to date, or if it withdraws any vehicles or features referred to in the brochure from the market. Specifications, features and model availability may vary from state to state and may change without notice. Please refer to mazda.com.au or consult your Mazda Dealer prior to placing an order to ascertain current information on model availability, specifications, options, features and prices. Mazda Australia Pty Ltd ABN 78 004 690 804. 211A Wellington Road, Mulgrave, Victoria 3170. iPod is a trademark of Apple Inc., registered in the US and other countries. Published December 2019. MAZ14228



# MAZDA2 ACCESSORIES





# STEP UP TO PERSONALISED STYLE WITH MAZDA2

A new benchmark of small-car style and sophistication has arrived. It's time to step up to Mazda2. Add Mazda Genuine Accessories, and the experience becomes even more special.





**FLOOR MATS** 

Protect your carpet with these high-quality, tailor-made branded floor mats. Fastening system enhances safety.



#### ARMREST CONSOLE

Add extra comfort and convenience with this centre armrest. Integrated inner console provides extra storage and keeps your belongings out of sight.



CARGO TRAY (HATCH)

A tailor-fitted non-slip tray that shields the cargo floor from dirt, scratches and liquids. Also available for Sedan.



#### CARGO ORGANISER BOX

Prevent items from sliding around in the cargo area. Features moveable internal dividers, detachable lids and a securable base.



#### **BOOT LIP PROTECTOR**

Protect your rear bumper and boot lip from scratches and scuffs during loading and unloading.



FRONT MUD GUARDS

Keep your Mazda's bodywork free of mud and grime.



**REAR MUD GUARDS** 

Stop mud and road grime from collecting on the rear end of your car.



#### SAFETY PACK

Attract attention in an emergency situation and warn of hazards with this safety kit featuring lights, reflective vest and triangular road sign.



#### AUDIO RETRACTABLE LIGHTNING CABLE

Charge your iPhone and access your music simultaneously through Apple CarPlay.®



#### USB TO TYPE C CABLE

Connect to Android® Auto to access your favourite music and more, while also charging your device.



#### ALSO AVAILABLE

Alloy brake pedal (AT)

Cargo tray (Sedan)

Mazda retractable audio cable

Rear seat entertainment holder for iPad®

Tow ball (Hatch only)

Tow ball cover (Hatch only)

Tow bar (Hatch only)

# For further information, visit mazda.com.au or Freecall 1800 034 411

See the full range of Mazda Genuine Accessories at mazda.com.au

All care is taken to ensure the accuracy of this brochure and availability of items at the time of publication, however, to the extent permitted by law, Mazda Australia Pty Ltd will not be liable for any loss suffered or incurred by a purchaser or prospective purchaser if the content is inaccurate or not up to date, or if it withdraws any products in the brochure from the market. Sports and other equipment shown are for illustrative purposes only and do not come standard with the vehicle, or as Mazda Genuine Accessories. Specifications, features and availability may vary from State to State and may change without notice. Please refer to mazda.com.au or consult your Mazda Dealer prior to placing an order to ascertain current information on availability, specifications, features and prices. Mazda Australia Pty Ltd ABN 78 004 690 804, 211A Wellington Road, Mulgrave, Victoria 3170. All Mazda Genuine Accessories fitted at the point of sale of a new Mazda passenger vehicle are covered under the Mazda 5 year/unlimited kilometre warranty. Mazda Genuine Accessories fitted after the sale of a new Mazda vehicle are covered by the Mazda 2 year or 40,000 kilometre warranty (whichever should occur first). New 5 year unlimited kilometre warranty available on all brand new vehicles purchased from 1 August 2018. For full terms and conditions please visit https://www.mazda.com.au/owners/warranty/. Consult your Mazda Dealer for further information. Published January 2020. MAZ14229